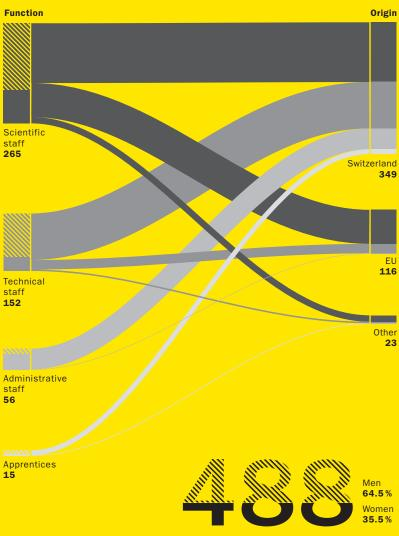
Swiss Federal Research Institute WSL

Research for People and the Environment



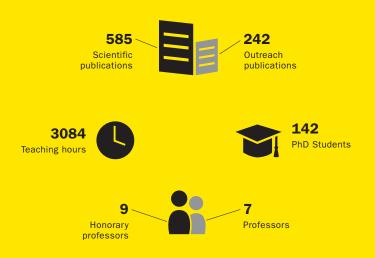
Staff



Total staff

Knowledge

We generate knowledge about the environment via scientific publications, lectures, the magazine DIAGONAL, information material for specialists as well as events and websites.



Finances

Our main funding is in the form of a basic contribution from the federal government, with contributions for research from the Swiss National Science Foundation (SNSF), other foundations and the EU, as well as contracts with state and private entities.



58 million

Basic federal government funding

25 million

Research contributions, mandates, services, EU programmes



Annual budget in million Swiss francs

Highlights in 2017



Two professors appointed



ERC Consolidator Grant for research into glacier-mass loss in the Himalayas



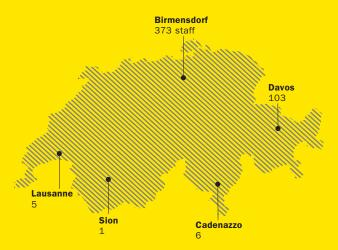
New research programmes: "EnviDat", "SwissForestLab", "Climate Change Impacts on Alpine Mass Movements"



Redesigned websites: www.wsl.ch www.slf.ch www.wsl-junior.ch

Locations and cooperation

We maintain more than 6000 test, observation and experimentation sites, large-scale test facilities and laboratories in all language regions of Switzerland. We also actively work with partners from all over the world.



Swiss Federal Institute for Forest, Snow and Landscape Research WSL (wsl.ch) WSL Institute for Snow and Avalanche Research SLF (slf.ch) Director: Prof. Dr. Konrad Steffen The WSL is a research institute of the ETH Domain.



Vision and mission

WSL strives for excellence in terrestrial environmental research to provide solutions improving quality of life in a healthy environment.

- We explore the dynamics of the terrestrial environment, as well as the use and protection of natural habitats and cultural landscapes.
- We monitor forests, landscapes, biodiversity, natural hazards and snow and ice.
- We develop sustainable solutions to socially relevant issues together with our partners from science and society.



Our focus

We focus on research, the transfer of knowledge and services related to forests, landscapes, biodiversity, natural hazards, snow and ice.

Services for Switzerland

Findings from our research are often relevant for local authorities, specialist centres and the public generally, and are made available to them through, for example:

- The Avalanche Bulletin
- The Swiss National Forest Inventory NFI
- Swiss Forest Protection information platform
- Hydrological forecasts





History

WSL was founded in 1885 as a forest research institute. In 1989, the Federal Institute for Snow and Avalanche Research SLF became part of WSL.

2048

